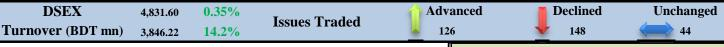
Today's Market Overview

Monday, October 05, 2015

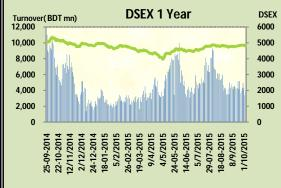


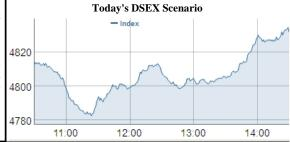


Market witnessed a huge fall and gain today with a slightly improved turnover. Increased participation from some prominent sectors actually helped to recover the initial debacle. Market opened with a huge sale pressure from some big cap stocks mostly from GP and plunged the market almost 31 points but sensible participation from Banking sector investors pulled it back to the green zone and closed with gain. Other two indices DS30 & DSES the shariah based index both performed positive. Most of the major sectors put a mixed show. Bank & Miscellaneous got the buoyancy while Telecom & Mutual Fund got the supply glut.

The general gauge DSEX ended at 4831.60 with a decline of +0.4% which added 16.99 points to the broad DSEX. The Turnover advanced slightly by +14.2% which was only 478 Million BDT healthier than that of previous day and finally finished the mark at 3846.22 million BDT. A total of 126 issues advanced with 148 declined and 44 remained unchanged. Sectors that improved were Bank (+1.4%) Ceramics (+0.5%) Engineering (+0.8%) Miscellaneous (+1.4%) Power (+0.3%) & sectors that declined were: Telecom (-2.0%) NBFI (-0.4%) Travel (-0.7%) Service (-0.9%) Mutual Fund (1.0%)

BXPHARMA topped in the Volume chart with a turnover of 25.18 BDT crore. ICB1STNRB ranked top gainer chart with a price hike of +8.00% and EXIM1STMF topped in the loser chart with a decline of -7.1% from its prevailing price. BRACBANK led the way in the index mover chart while GP played the shatter part.





	Index S	Scenario	Market Highlights						
	INDEX	Change	% Changes	DSEX 52	week H/L	5334/3960	Market P/E (LTM)	15.79	
DSEX	4831.60	16.99	0.4%	DSEX Week H/L		4857/4814	M.Cap (mn)	3334704.5	
				Group Performances					
DSES	1170.91	0.80	0.1%	Category	Mkt Cap (mn.)	Δ % M.Cap	Turnover BDT (mn)	Δ % Turnover	
DS30	1840.17	5.56	0.3%	Group A	2,606,771.03	-0.1%	3,507.69	14.3%	
Turnover Scenario				Group B	14,259.47	-0.1%	73.68	-10.7%	
Today's Turnovo	er (mn.) Change I	n BDT (mn.) %	Change	Group N	29,486.35	1.5%	131.17	-24.3%	
3846.22	478	1	4.2%	Group Z	25,174.36	0.2%	32.79	-2.3%	

Top Ten Volume (in BDT. crore)										
Stock	TT	YT	AT	% Δ in Turnover	TT/AT	СР	YP	% Д Р	Number of shares	Public Holding
BXPHARMA	25.17	6.36	11.37	295.8%	121.4%	74	72	2.8%	386,244,234.6	50%
BRACBANK	16.00	2.61	2.31	513.6%	593.4%	44.4	42.5	4.5%	709,287,321.0	46%
GP	14.86	7.03	8.91	111.3%	66.7%	276.1	281.7	-2.0%	1,350,300,022.0	4%
SQURPHARMA	10.57	8.14	11.42	29.9%	-7.4%	247.8	247.8	0.0%	623,586,546.0	9%
FARCHEM	9.92	16.08	10.79	-38.3%	-8.1%	45.9	46	-0.2%	109,237,878.0	12%
SAIFPOWER	9.80	15.59	8.33	-37.1%	17.6%	91.8	92.5	-0.8%	70,985,380.0	19%
IDLC	9.61	5.73	5.78	67.7%	66.3%	62.2	62.6	-0.6%	251,367,187.5	22%
ISLAMIBANK	8.88	2.85	9.24	211.4%	-3.9%	30	29.5	1.7%	1,609,990,668.0	21%
BSRMSTEEL	8.43	6.79	8.39	24.2%	0.6%	94.9	92.8	2.3%	341,775,000.0	13%
LAFSURCEML	8.23	8.28	9.83	-0.6%	-16.3%	106.1	106	0.1%	1,161,373,500.0	30%

TT= Today's Turnover in crore, YT= Yesterday's Turnover in Crore, AT= Average of Last 20 day's Turnover, CP= Current Price, YP= Yesterday's Price, % Δ P= percentage change in price

	4	Top T	en Gainer				Top	Ten Loo	ser 🎩		
Stock	СР	YP	AP	% Д Р	% Δ in P from AP	Stock	СР	YP	AP	% Δ Р	% Δ in P from AP
ICB1STNRB	18.8	17.4	18.305	8.0%	2.7%	EXIM1STMF	5.20	5.60	5.26	-7.1%	-1.1%
GREENDELMF	4.9	4.6	4.555	6.5%	7.6%	KAY&QUE	14.00	14.90	14.34	-6.0%	-2.3%
AMANFEED	62.8	59.7	68.58	5.2%	-8.4%	JUTESPINN	55.10	58.60	62.21	-6.0%	-11.4%
BRACBANK	44.4	42.5	39.875	4.5%	11.3%	ZEALBANGLA	7.10	7.50	7.66	-5.3%	-7.3%
SOUTHEASTB	17.6	17	17.02	3.5%	3.4%	STANDARINS	16.50	17.40	16.31	-5.2%	1.2%
BSRMLTD	131.1	126.7	125.385	3.5%	4.6%	MODERNDYE	166.70	174.90	157.71	-4.7%	5.7%
RAHIMAFOOD	52.8	51.1	49.45	3.3%	6.8%	TALLUSPIN	22.50	23.40	22.58	-3.8%	-0.4%
SONARBAINS	16.7	16.2	16.855	3.1%	-0.9%	PRIMEINSUR	15.30	15.90	15.78	-3.8%	-3.0%
DAFODILCOM	17.7	17.2	17.4	2.9%	1.7%	EASTLAND	22.20	23.00	22.63	-3.5%	-1.9%
BXPHARMA	74	72	70.015	2.8%	5.7%	GBBPOWER	17.50	18.10	17.99	-3.3%	-2.7%

AP= Average Price of last 20 day,% Δ in P from AP= percentage change in price from the 20-day average price

Industry /Sectors overview (Amounts in BDT. Crore)										
g. 4	Trade Volume		MKT Turnover %		% Δ in	Market Capitalization		% of Total MC		% Δ in
Sector	Today	Yesterday	Today	Yesterday	Turnover	Today	Yesterday	Today	Yesterday	MC
Bank	59.93	24.57	0.16	0.07	143.9%	41447.13	40856.38	15.51%	15.29%	1.4%
Cement	15.83	18.32	0.04	0.05	-13.6%	18908.48	18875.03	7.08%	7.06%	0.2%
Ceramics	3.55	5.53	0.01	0.02	-35.8%	2761.06	2748.57	1.03%	1.03%	0.5%
Engineering	44.90	49.35	0.12	0.15	-9.0%	15373.91	15245.64	5.75%	5.70%	0.8%
Food & Allied Product	15.14	12.06	0.04	0.04	25.6%	24213.92	24404.24	9.06%	9.13%	-0.8%
Insurance	5.00	4.38	0.01	0.01	14.1%	7212.64	7238.34	2.70%	2.71%	-0.4%
IT	1.50	2.13	0.00	0.01	-29.7%	552.00	552.74	0.21%	0.21%	-0.1%
Jute	0.35	0.29	0.00	0.00	20.7%	99.74	100.02	0.04%	0.04%	-0.3%
Miscellaneous	13.82	17.22	0.04	0.05	-19.7%	9021.07	8896.22	3.38%	3.33%	1.4%
Mutual Fund	6.83	9.61	0.02	0.03	-29.0%	3521.50	3556.03	1.32%	1.33%	-1.0%
NBFI	25.77	21.73	0.07	0.06	18.6%	8501.03	8538.02	3.18%	3.19%	-0.4%
Paper & Printing	0.61	1.23	0.00	0.00	-50.8%	224.25	224.35	0.08%	0.08%	0.0%
harmaceuticals & Chemica	71.41	58.64	0.19	0.18	21.8%	41809.09	41813.57	15.65%	15.64%	0.0%
Power & Energy	40.43	38.57	0.11	0.12	4.8%	39085.40	38977.22	14.63%	14.58%	0.3%
Service & Real Estate	17.27	25.20	0.05	0.08	-31.5%	2167.08	2186.51	0.81%	0.82%	-0.9%
Tannery	5.75	4.69	0.02	0.01	22.5%	2590.42	2584.84	0.97%	0.97%	0.2%
Telecommunication	16.27	8.32	0.04	0.02	95.5%	38908.35	39684.01	14.56%	14.85%	-2.0%
Textile	23.45	24.85	0.06	0.07	-5.6%	8433.45	8452.78	3.16%	3.16%	-0.2%
Travel & Leisure	7.23	8.08	0.02	0.02	-10.5%	2342.39	2359.46	0.88%	0.88%	-0.7%

MC= Market Capitalization, % Δ in Turnover= change in turnover from last day, % Δ in MC= change in Market cap from last day

Index Movers	Index Shakers	Sector wise P/E						
BRACBANK	GP	Bank	Bank 9.02		34.27			
BERGERPBL	BATBC	Cement	Cement 37.11 Paper		77.64			
ISLAMIBANK	MARICO	Ceramics	Ceramics 38.43 Pharmaceuticals & Chemicals		27.63			
BXPHARMA	GLAXOSMITH	Engineering	ngineering 38.55 Power & Energy		16.56			
BSRMLTD	UPGDCL	Food & Allied Product	34.98	Service & Real Estate	45.32			
BSRMSTEEL	BSCCL	Insurance	14.48	Tannery	35.24			
TITASGAS	RENATA	IT	17.77	Telecommunication	24.08			
SOUTHEASTB	UNIQUEHRL	Jute	167.22	Textile	17.37			
DESCO	DELTALIFE	Miscellaneous	35.23	Travel & Leisure	15.12			
PRIMEBANK	FBFIF							

Town autout Name	Recent Dividend Declaration							
Important News	Ticker	Dividend	Record Date					
Company News:	Matin Spinning Mills Ltd.	27%C	08.10.15					
QSMDRYCELL: Dividend Declaration: The Board of Directors has recommended 10% stock dividend for the year ended on June 30, 2015. Date of AGM: 26.11.2015, Time: 10:30 AM, Venue:	Premier Cement Mills Limited	20%C	18.10.15					
Hall - 2, RAOWA Complex, Mohakhali, Dhaka. Record Date: 22.10.2015. The Company has also reported EPS of Tk. 1.52, NAV per share of Tk. 49.99 and NOCFPS of Tk. 2.75 for the year ended on June 30, 2015.	SAIF Powertec Limited	29%B	15.10.15					
June 30, 2015.	Appollo Ispat Complex Limited	3%C & 12% B	14.10.15					
	Beach Hatchery Ltd.	5%B	28.10.15					
Note: C= cash Dividend, B= Bonus Dividend, R=Right, N/A=NotApplicable DSEX Technical Graph for last one year								

MTB CAPITAL LIMITED

Corporate head office

Level: 3, MTB Tower, 111, Kazi Nazrul Islam Avenue, Dhaka

Phone: 8321714, Fax: 8321543

www.mtbcap.com

A mutual Trust Bank Company

you can invest with US

Disclaimer

This report has been prepared by the MTB Capital Limited (MTBCL) on the basis of available information in the market and it is provided for the purposes only. It is not to be used as an offer for buying or selling any instruments. If anyone takes any action relying on this information, shall be responsible solely by him/her self for any consequences. The best care has been taken to make the report informative. MTBCL doesn't give any warrant or guarantee that the report or such information is fully accurate. The information that are provided here is the exclusive property of MTBCL and can not be distributed without prior consent of MTBCL.