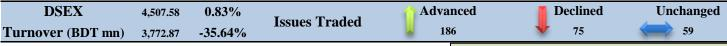
## **Today's Market Overview**

### Thursday, June 30, 2016

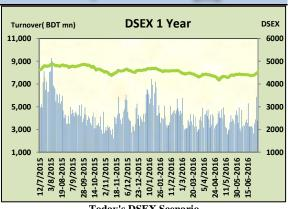


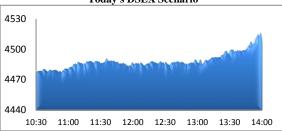


Market continued the Bull Run for the consecutive four days with a sluggish turnover. The premier bourse of the nation opened with a positive mood and continued the same mood till the closure, moreover market intensified the gaining pace in the later part and broke the 4500 mark after 85 trading days. Market observed less sale pressure and investors were reluctant in selling as market traded the last day before the long Eid vacation. Almost all of the sectors gained today. And notable concentration occurred in Cement, NBFI, Pharmaceuticals & Telecom. Positive movement in last trading session actually boosted up investors' confidence before long break. Among the other two indices DS30 performed much better than DSES the shariah based index. Cement was the best gainer followed by Mutual Fund and NBFI. Jute was the only sectors observed negative posture.

The general gauge DSEX ended at 4507.58 with an advance of +0.83% which added 37.32 points to the broad DSEX. The Turnover declined heavily by -35.64% which was only 2090 Million BDT poorer than that of previous day and finally finished the mark at 3772.87 million BDT. A total of 186 issues advanced with 75 declined & 59 remained unchanged. Sectors that improved were: Bank (+0.77%) Cement (+2.36%) Ceramics (+1.21%) Engineering (+0.36%) Food (+0.29%) Insurance (+1.13%) NBFI (+1.14%) Pharmaceuticals (+0.64%) Power (+0.44%) Service (+0.55%) Telecom (+0.98%) Textiles (+0.33%) Travel (+1.13%) & Sectors that declined were: Jute (-0.17%).

SQURPHARMA topped in the Volume chart with a turnover of 29.00 BDT crore. SEMLLECMF ranked top in gainer chart with a price hike of +9.9% and DSSL topped in the loser chart with a decline of -6.3% from its prevailing price. GP led the way in the index mover chart while DUTHBANGL played the shatter part.





		Index Sco	anaria		Market Highlights					
	INIE			0/ CI		141	arket iligii	e e		
	IND	DEX	Change	% Changes	DSEX 52	2 week H/L	4874/3960	Market P/E (LTM)	13.33	
DSEX	4507.58		37.32	0.83%	DSEX Week H/L		4366/4427	M.Cap	3153420.6	
DSEA			31.32	0.03 /0	Group Performances					
DSES	1110.84		10.13	0.92%	Category	Mkt Cap (mn.)	Δ % М.Сар	Turnover BDT (mn)	Δ % Turnover	
DS30	1770.82		19.65	1.12%	Group A	2,424,045.11	0.8%	3,067.26	14.2%	
Turnover Scenario						11,562.06	0.3%	25.64	41.5%	
Today's Turnover	r (mn.)	Change In I	BDT (mn.)	% Change	Group N	67,799.13	0.3%	368.44	13.2%	
3772.87		(2,090)		-35.64%	Group Z	37,186.00	0.2%	120.59	64.9%	
Top Ten Volume (in BDT. crore)										
a				% Δ in	~~				, Public	

Top Ten Volume (in BDT. crore)										
Stock	TT	YT	AT	% Δ in Turnover	TT/AT	СР	YP	% Δ Р	Number of shares	Public Holding
SQURPHARMA	29.00	16.45	8.80	76.2%	229.6%	265.7	262.9	1.1%	274,244,180.0	9%
LAFSURCEML	27.97	19.37	11.08	44.4%	152.4%	79.1	76.5	3.4%	362,944,698.6	5%
ACMELAB	12.55	8.75	30.40	43.5%	-58.7%	116.4	116.3	0.1%	15,218,280.0	19%
ISLAMIBANK	10.09	10.24	5.60	-1.5%	80.0%	29.2	29.3	-0.3%	341,775,000.0	13%
CITYBANK	9.81	6.90	3.36	42.1%	191.6%	24	23.4	2.6%	190,686,141.8	9%
BXPHARMA	8.59	3.77	4.51	27.7%	90.4%	83.5	82.6	1.1%	276,739,950.1	61%
AMANFEED	7.45	5.38	7.92	38.5%	-5.9%	85.6	84.2	1.7%	137,132,037.0	19%
KEYACOSMET	7.10	4.78	3.17	48.7%	124.3%	11.9	12.3	-3.3%	190,417,988.2	27%
OLYMPIC	6.28	3.41	3.61	84.0%	74.0%	345.3	341.9	1.0%	294,400,000.0	24%
FARCHEM	6.28	17.22	5.06	63.6%	24.1%	28.3	27.4	3.3%	54,285,000.0	38%

TT= Today's Turnover in crore, YT= Yesterday's Turnover in Crore, AT= Average of Last 20 day's Turnover, CP= Current Price, YP= Yesterday's Price, % A P= percentage change in price

Top Ten Gainer						Top Ten Looser 🌉					
Stock	СР	YP	AP	% Δ Ρ	% A in P from AP	Stock	СР	YP	AP	% Δ P	% Δ in P from AP
SEMLLECMF	13.3	12.1	NM	9.9%	NM	DSSL	11.80	12.60	NM	-6.3%	NM
PUBALIBANK	20.1	18.4	18.165	9.2%	10.7%	KEYACOSMET	11.90	12.30	11.68	-3.3%	1.9%
FBFIF	7.1	6.5	6.3	9.2%	12.7%	DHAKAINS	14.90	15.40	14.79	-3.2%	0.7%
NCCBLMF1	6.1	5.7	5.4	7.0%	13.0%	SHYAMPSUG	6.30	6.50	6.36	-3.1%	-0.9%
JANATAINS	10.7	10	9.67	7.0%	10.7%	MONNOSTAF	401.30	412.30	420.86	-2.7%	-4.6%
PIONEERINS	30.7	29.1	28.74	5.5%	6.8%	BIFC	7.70	7.90	7.79	-2.5%	-1.2%
ICBIBANK	4.1	3.9	3.83	5.1%	7.0%	8ТНІСВ	67.80	69.30	69.04	-2.2%	-1.8%
RELIANCINS	43	41	40.07	4.9%	7.3%	IBBLPBOND	963.50	984.00	948.98	-2.1%	1.5%
BEACONPHAR	17.3	16.5	16.14	4.8%	7.2%	AZIZPIPES	52.10	53.20	52.59	-2.1%	-0.9%
MODERNDYE	107.8	103	104.555	4.7%	3.1%	PRIME1ICBA	4.90	5.00	4.70	-2.0%	4.4%
				ast 20 day,% Δ	in P from AP= per	centage change in price					
Industry /Sectors overview (Amounts in BDT. Crore)											
Sector			e Volume		urnover %	% Δ in	Market Caj	•	% of Tot	-	% Δ in MC
		Today	Yesterday	Today	Yesterday	Turnover	Today	Yesterday	Today	Yesterday	
Bank		40.41	42.89	0.11	0.14	-5.79%	39642.16	39337.74	15.63%	15.63%	0.77%
Cement		36.10	23.57	0.10	0.08	<u>53</u> .16%	14872.71	14529.84	5.87%	5.77%	2.36%
Ceramics		3.51	3.14	0.01	0.01	11.81%	2463.93	2434.59	0.97%	0.97%	1.21%
Engineering		36.96	37.52	0.11	0.12	-1.47%	14913.13	14859.59	5.88%	5.90%	0.36%
Food & Allied Product		12.27	9.82	0.03	0.03	24.88%	24414.30	24344.63	9.63%	9.67%	0.29%
Insurance		6.75	7.18	0.02	0.02	-5.89%	6722.46	6647.38	2.65%	2.64%	1.13%
IT		4.15	4.04	0.01	0.01	2.74%	951.25	950.45	0.38%	0.38%	0.08%
Jute		0.12	0.06	0.00	0.00	94.62%	79.35	79.48	0.03%	0.03%	-0.17%
Miscellaneous		19.79	15.68	0.06	0.05	26.25%	8463.28	8445.56	3.34%	3.36%	0.21%
Mutual Fund		5.85	3.02	0.02	0.01	93.52%	3896.81	3807.26	1.54%	1.51%	2.35%
NBFI		16.18	11.64	0.05	0.04	39.03%	7760.58	7673.16	3.06%	3.05%	1.14%
Paper & Printing		0.27	0.17	0.00	0.00	55.97%	150.29	149.37	0.06%	0.06%	0.62%
harmaceuticals & Chemica		95.05	72.03	0.27	0.24	31.97%	44637.68	44355.25	17.60%	17.63%	0.64%
Power & Ene		34.94	36.19	0.10	0.12	-3.44%	35003.74	34849.21	13.80%	13.85%	0.44%
Service & Real	Estate	4.59	4.41	0.01	0.01	4.02%	1605.35	1596.57	0.63%	0.63%	0.55%
Tannery		2.37	1.68	0.01	0.01	41.17%	2276.60	2266.63	0.90%	0.90%	0.44%
Telecommunic	ation	10.48	7.59	0.03	0.02	37.98%	36209.40	35856.98	14.28%	14.25%	0.98%
Textile		18.34	21.30	0.05	0.07	-13.86%	7508.19	7483.61	2.96%	2.97%	0.33%
Travel & Leis	sure	3.56	3.99	0.01	0.01	-10.80%	2003.15	1980.78	0.79%	0.79%	1.13%
				in Turnover=	change in turnover	from last day, % Δ in M			lay		
Index Movers			Shakers		. 1		tor wise P	` /		10.20	
GP LAFSURCEI	MI.	DUTCHBANGL MJLBD		Bank Cement		10.77 34.31			19.38 108.67		
SQURPHARMA			BANKASIA		ramics	35.84	1		25.77		
PUBALIBANK		ISLAMIBANK		Engineering		29.97	Power & Energy		16.84		
OLYMPIC		DHAKABANK		Food & Allied Product		27.52	Service & Real Estate		24.82		
EBL			IFIC		urance	10.96			38.62		
SUMITPOWER			DSSL		IT	46.83	Tel	•		23.22	
CITYBANK		D	ESCO	Jute		377.42	Textile 16.12		16.12		
IDLC		MERC	CANBANK	Misco	ellaneous	30.48	Tı	avel & Leisure		22.46	

FBFIF

KPCL

Important News	Recent Div	Recent Dividend Declaration						
Important News	Ticker	Dividend	<b>Record Date</b>					
Company News:	Popular Life Insurance Company Limited	40%C	30.06.2016					

#### **Company News:**

IFADAUTOS: Apartments & a Land Purchase: The Company has informed that the Board of Directors has decided to purchase 2 apartments (size 2015 sft. each) at "Eskaton Fantasia", Kakrail, Ramna, Dhaka at a total cost of Tk. 13,706,362.00 (including all registration cost) and purchase another 45 decimal land at Belishor, Dhamrai, Dhaka at a total value of Tk. 2,980,000.00 (including all registration cost).

Note: C= cash Dividend, B= Bonus Dividend, R=Right, N/A=NotApplicable

# Technical Graph for last one year 6/30/2016 Open 4470.26, Hi 4515.25, Lo 4470.26, Close 4507.58 (0.8%) Vol 83,921,400 MA(Close,15) = 4,408.07, 4,900 4,800 4,200

### MTB CAPITAL LIMITED

Corporate head office

Level: 3, MTB Tower, 111, Kazi Nazrul Islam Avenue, Dhaka

Phone: 8321714, Fax: 8321543

www.mtbcap.com

A Mutual Trust Bank Company

you can invest with us

### Disclaimer

This report has been prepared by the MTB Capital Limited (MTBCL) on the basis of available information in the market and it is provided for the purposes only. It is not to be used as an offer for buying or selling any instruments. If anyone takes any action relying on this information, shall be responsible solely by him/her self for any consequences. The best care has been taken to make the report informative. MTBCL doesn't give any warrant or guarantee that the report or such information is fully accurate. The information that are provided here is the exclusive property of MTBCL and can not be distributed without prior consent of MTBCL.